





NC DEPARTMENT OF HEALTH AND HUMAN SERVICES

Division of Aging and Adult Services

HOMETOWN STRONG

# AGE MY WAY NC SUMMIT

## AGE MY WAY NC SURVEY RESULTS

### Mark Hensley and Catherine Sevier, DPH, AARP NC



## LIVABLE COMMUNITY



A livable community is one that is safe and secure, has affordable and appropriate housing and transportation options, and offers supportive community features and services. Once in place, those resources enhance personal independence; allow residents to age in place; and foster residents' engagement in the community's civic, economic, and social life.

- AARP Policy Book, Chapter 9



## AARP NETWORK OF AGE-FRIENDLY COMMUNITIES

- Age-Friendly Network is affiliate of World Health Organization Global Network of Age-Friendly Cities and Communities Program
- Established to connect cities, communities and organizations with vision of making community a great place where people can grow up and grow old
- Program targets environmental, social, and economic factors

AGE MY WAY NC

## THE WHO EIGHT DOMAINS OF LIVABILITY



## **SOCIAL DETERMINANTS OF HEALTH**

- Conditions in environments where people are born, live, learn, work, play, worship, and age that affect a wide range of health, functioning, and quality-of-life outcomes and risks
- 5 domains
  - Economic Stability
  - Education Access and Quality
  - Health Care Access and Quality
  - Neighborhood and Built Environment
  - Social and Community Context



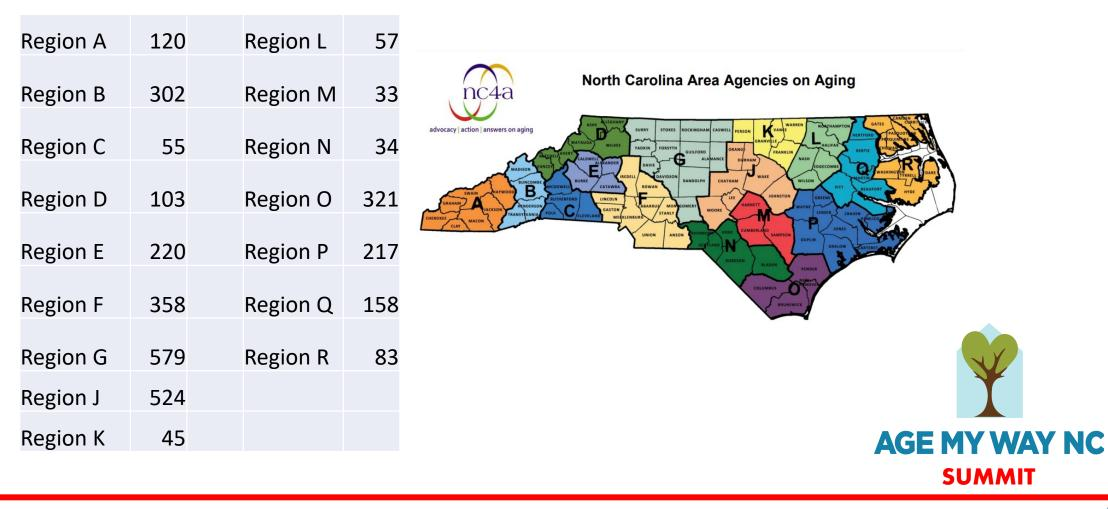
Healthy People 2030

## NORTH CAROLINA'S 2022 AGE FRIENDLY COMMUNITY SURVEY: METHODOLOGY

- North Carolina is Aging. Will We be Prepared?
- Age My Way NC is collaborative effort between NC and AARP NC to identify priorities for making communities great places for all ages
  - Surveyed people 45+ statewide to identify priorities (i.e., safe and walkable streets, age-friendly housing and transportation options, access to services, opportunities for residents to participate in community life)
    - 3,306 completed surveys, 1.8% margin of error
  - Results to be augmented with other data to provide input to future planning



## **GEOGRAPHIC DISTRIBUTION OF RESPONDENTS BY AAA REGION**



## **GEOGRAPHIC DISTRIBUTION OF RESPONDENTS BY PROSPERITY ZONES**

The State of North Carolina operates eight administrative regions known as Prosperity Zones		
Western	459	
Northwestern	331	
Southwestern	368	
Piedmont Triad (Central)	562	
North Central	594	
Sandhills (South Central)	89	
Southeast	528	
Northeast	265	AGE MY WAY NO
		SUMMIT

## **RESPONDENT PROFILE: DEMOGRAPHICS**

Gender		Age			
Male 23%		Under 4	45	13%	
Female 76%		45-65		34%	
		Over 65	5	53%	
Health Status	5				
Excellent/Very g	good	60%			
Good		29%			
Fair/Poor		10%		Disabilit	ty S
				íes (myse	lf, n

85%
11%
1%
1%
<1%
2%

#### Marital Status

Single, never married	8%
Married	62%
Not married, living with your partner or significant other	2%
Separated	1%
Divorced	16%
Widowed	11%

Disability Status of Household (any meml	bers disabled)
Yes (myself, my spouse/partner, both)	31%
Νο	68%



## **RESPONDENT PROFILE: SOCIOECONOMIC**

Education		Employment Status		Income	
0 to 12th grade, but with no diploma	1%	Self-employed full-time	5%	< \$10,000	3%
High school graduate	7%	Self-employed part-time	5%	\$10,000 - \$19,999	6%
or equivalent Post high school		Employed full-time	25%	\$20,000 - \$29,999	8%
education, but with no degree	11%	Employed part-time	7%	\$30,000 - \$49,999	16%
2-year degree	13%	Retired and not working		\$50,000 - \$74,999	19%
(Associate's Degree) 4-year degree		at all	54%	\$75,000 - \$99,999	18%
(Bachelor's Degree)	25%	Unemployed and looking for work	1%	\$100,000 - \$149,999	18%
Post graduate study, but with no degree	7%	Not in the labor force	4%	\$150,000 +	12%
Graduate or professional degree	36%	for other reasons			AGE



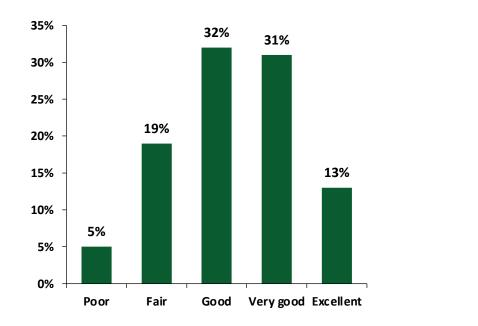
### NORTH CAROLINA'S 2022 AGE FRIENDLY COMMUNITY SURVEY: CONSIDERATIONS

- Where do you live and where do you want to be as you age?
- How will you get groceries, see friends, or go to the doctor if you don't have a car?
- How will your life change after traditional retirement, or will you retire?
- How do you want to work, play, worship, and age in place?



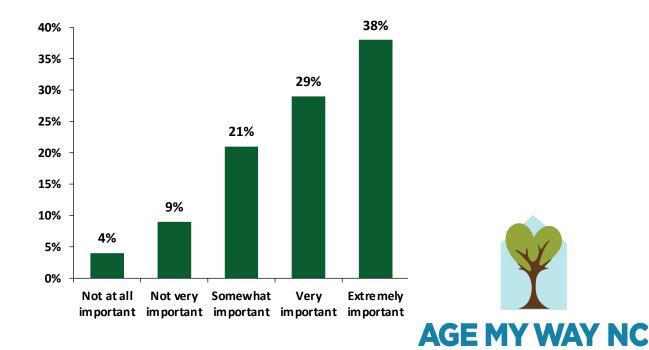
### MAJORITY BELIEVE THEIR COMMUNITY IS A GOOD PLACE TO AGE AND WANT TO LIVE THERE INDEPENDENTLY FOR AS LONG AS POSSIBLE

Rating of Current Community as a Place for People to Live as They Age



### Importance of Remaining in Current Community





2022 Age My Way NC Survey | AARP RESEARCH | AARP.ORG/RESEARCH | ©2022 AARP. ALL RIGHTS RESERVED

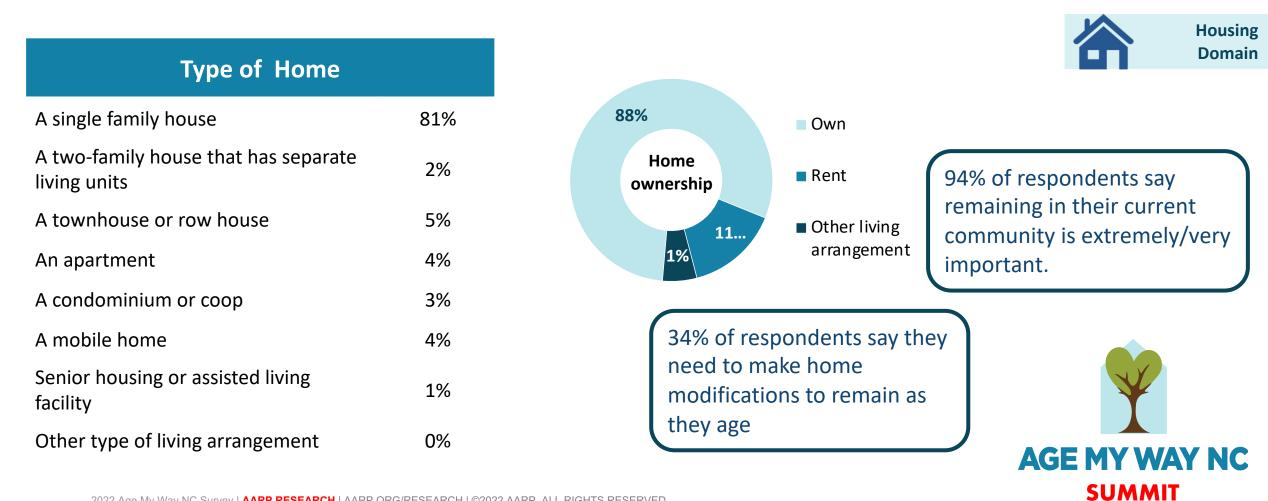
## MOST ARE UNLIKELY TO MOVE OUTSIDE OF NC AS THEY AGE



2022 Age My Way NC Survey | AARP RESEARCH | AARP.ORG/RESEARCH | ©2022 AARP. ALL RIGHTS RESERVED

#### AGE MY WAY SUMMIT | OCTOBER 5<sup>TH</sup>, 2022 | RALEIGH, NC

## **MOST OWN SINGLE FAMILY HOMES**

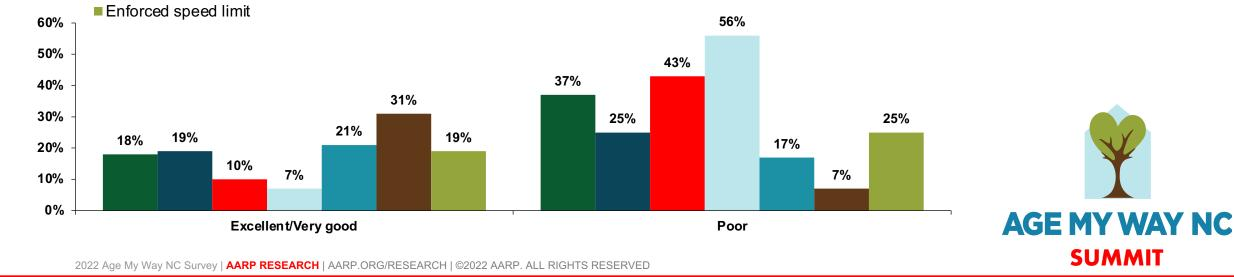


2022 Age My Way NC Survey | AARP RESEARCH | AARP.ORG/RESEARCH | ©2022 AARP. ALL RIGHTS RESERVED

### WELL-MAINTAINED OUTDOOR FACILITIES AND SPACES ARE EXTREMELY IMPORTANT

Sidewalks that are in good condition, safe for pedestrians, and accessible for wheelchairs or other assistive mobility device

- Well-lit, accessible, safe streets and intersections for all user
- Audio and visual pedestrian crossing
- Separate pathways for bicyclists and pedestrian
- Well-maintained street
- Easy to read traffic sign





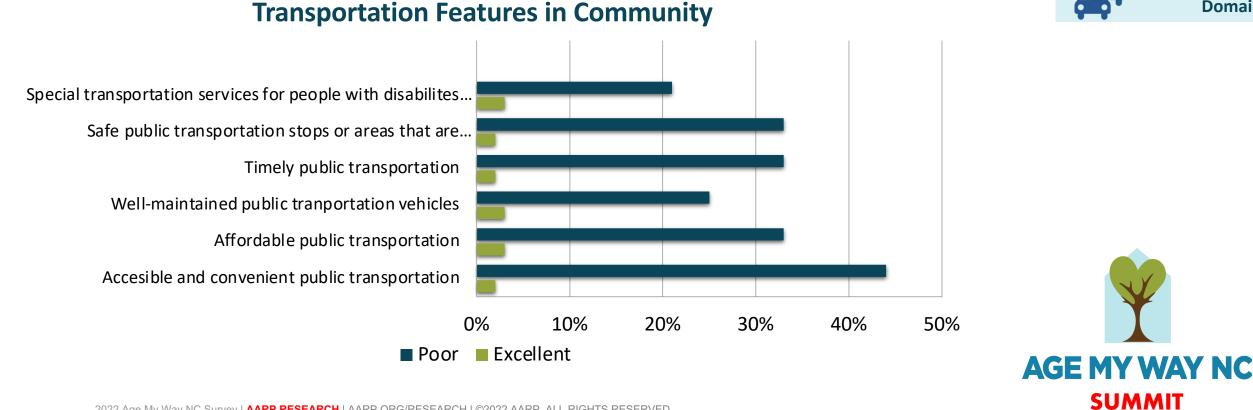
## **MOST DRIVE THEMSELVES TO GET AROUND THEIR COMMUNITY**



Photos from iStock.com and kali9 ScienceWorldReport.com

2022 Age My Way NC Survey | AARP RESEARCH | AARP.ORG/RESEARCH | ©2022 AARP. ALL RIGHTS RESERVED

### WELL-LIT AND MAINTAINED STREETS, **INTERSECTIONS, AND OTHER FEATURES ARE EXTREMELY IMPORTANT**



2022 Age My Way NC Survey | AARP RESEARCH | AARP.ORG/RESEARCH | ©2022 AARP. ALL RIGHTS RESERVED

#### AGE MY WAY SUMMIT | OCTOBER 5TH, 2022 | RALEIGH, NC

18

**Transportation** 

Domain

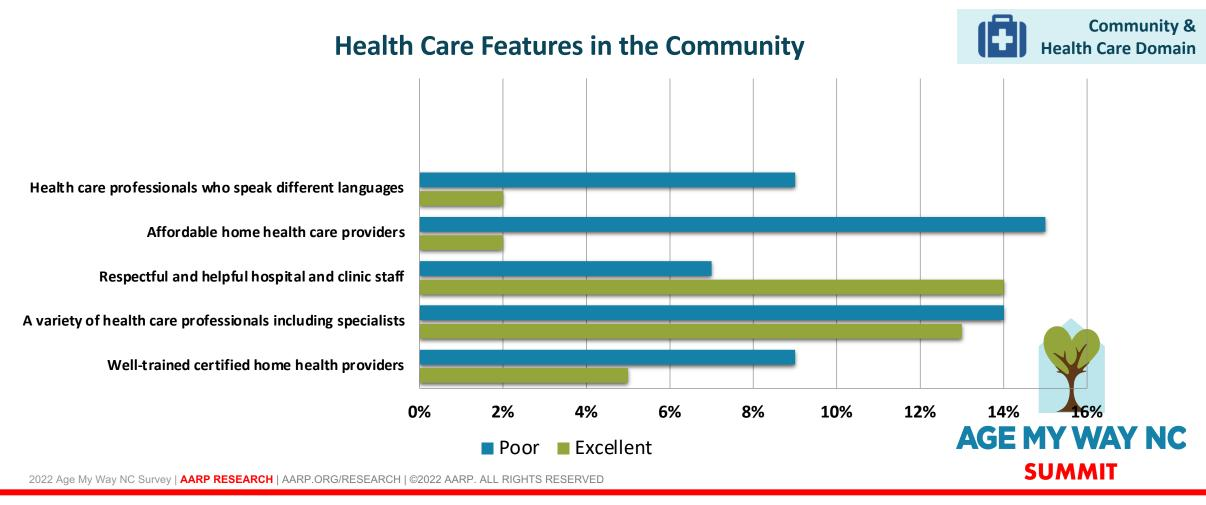
### MOST FEEL THEIR HEALTH IS VERY GOOD COMPARED TO MOST PEOPLE THEIR AGE



2022 Age My Way NC Survey | AARP RESEARCH | AARP.ORG/RESEARCH | ©2022 AARP. ALL RIGHTS RESERVED

#### AGE MY WAY SUMMIT | OCTOBER 5<sup>TH</sup>, 2022 | RALEIGH, NC

### GOOD HOSPITALS, HEALTH CARE PROVIDERS, AND OTHER FEATURES ARE EXTREMELY IMPORTANT

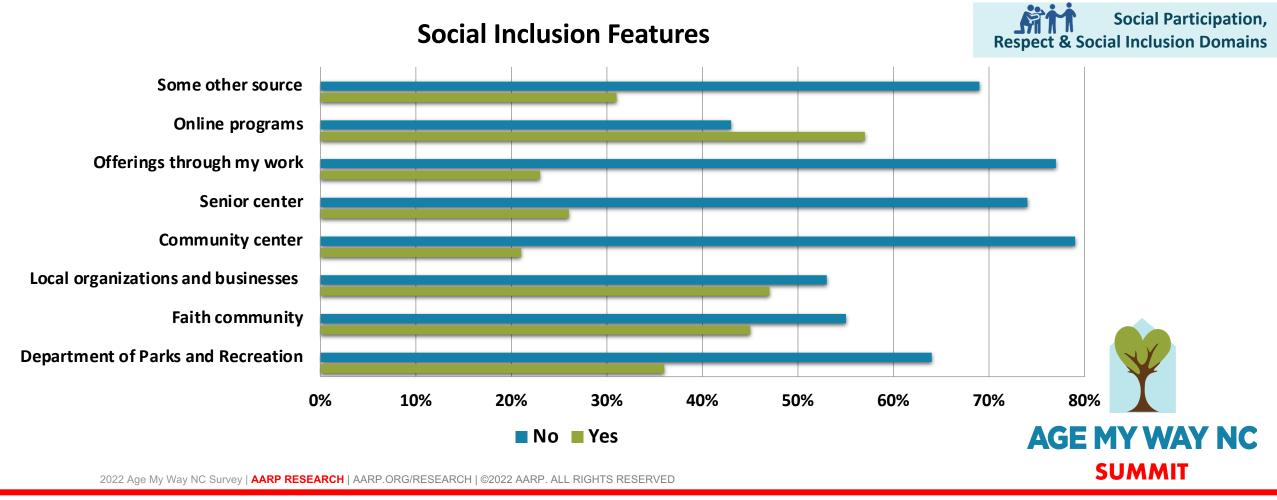


## MOST ARE IN CONTACT WITH FRIENDS, FAMILY AND NEIGHBORS



2022 Age My Way NC Survey | AARP RESEARCH | AARP.ORG/RESEARCH | ©2022 AARP. ALL RIGHTS RESERVED

### LIBRARIES, CULTURAL ACTIVITIES, AND OTHER FEATURES ARE EXTREMELY IMPORTANT



## MOST WERE RETIRED, BUT MANY WERE STILL WORKING





25% are employed fulltime 7% are employed parttime 5% are self-employed, either full-time or parttime

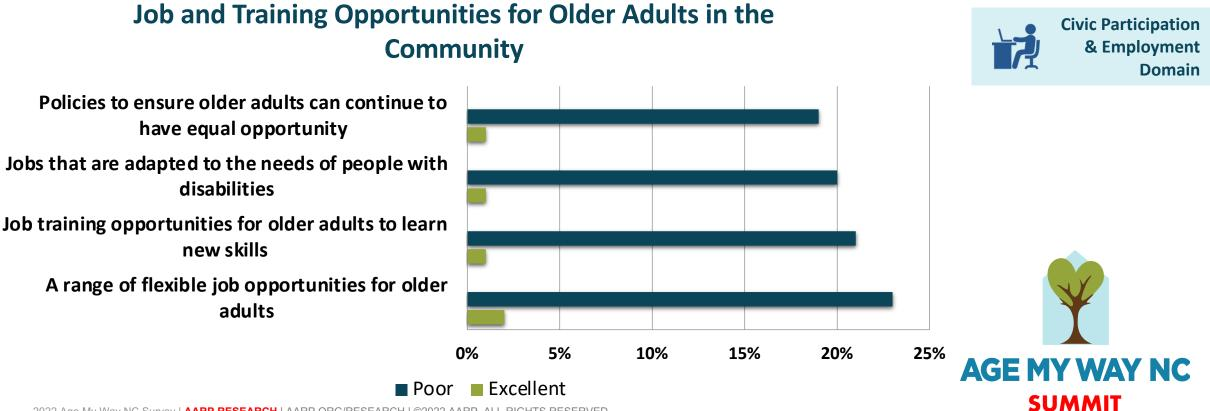


Civic Participation & Employment Domain

41% stated that they are extremely likely they will continue to work as long as possible, rather than choosing to retire and no longer work for pay.



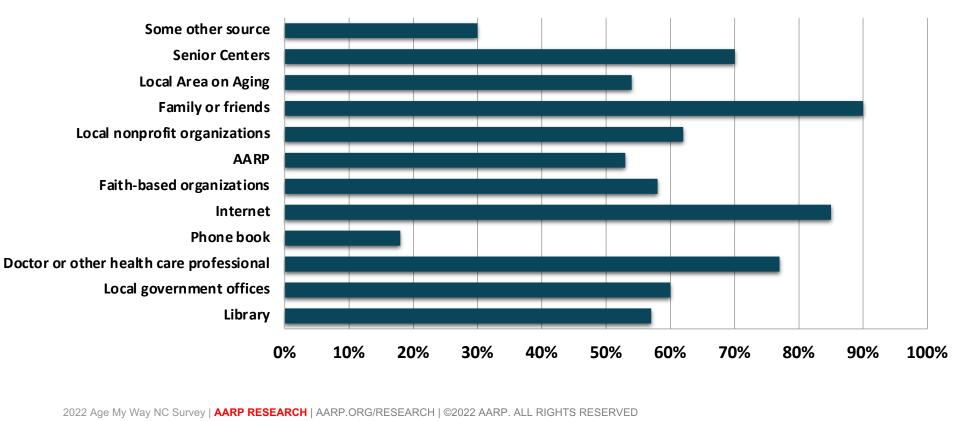
### JOBS ADAPTED TO PEOPLE WITH DISABILITIES, JOB TRAINING OPPORTUNITIES FOR OLDER ADULTS, AND FLEXIBLE JOB OPPORTUNITIES ARE EXTREMELY IMPORTANT



2022 Age My Way NC Survey | AARP RESEARCH | AARP.ORG/RESEARCH | ©2022 AARP. ALL RIGHTS RESERVED

### VARIETY OF RESOURCES ARE ACCESSED TO FIND INFORMATION ABOUT SERVICES FOR OLDER ADULTS

Communication & Information Domain



#### **Top Sources of Information for Respondents (percent using each source)**

AGE MY WAY SUMMIT | OCTOBER 5<sup>TH</sup>, 2022 | RALEIGH, NC

AGE MY WAY NC

## **KEY FINDINGS**

- People want to stay in their communities and not relocate
- People want to age in their own homes
- Individuals worry about when they won't be able to drive
- People worry about becoming socially isolated
- Employment for older and disabled adults is important issue that needs to be addressed moving forward

